

Graduate Students, Social Sciences and Humanities



An exPlainable machine learning model for Blue-collar workers' travel behavior modeling : The case of Qatar

Aya Hasan Alkhereibi, Ali Abuzaid, Tadesse Wakjira

RESEARCH PROBLEM

- Statistics show that car driving is the dominant transport mode amongst Qatari citizens and residents, which results in a non-sustainable transportation system.
- Blue-collar worker represents the biggest population segment, thus investigating their travel mode choice may substantially contribute to the country transport system sustainability.

AIM & OBJECTIVES

CTION

NTROD

• This research provides comprehensive modeling of the blue-collar travel diary using ML models to predict travel mode choice preferences and their behavioral aspect by examining the most associated variables

RESEARCH QUESTIONS

- What are the main characteristics of blue-collar mode choice in the state of Qatar.
- How does machine learning models perform for mode choice prediction.
- What are the main parameters associated with mode choice.

MACHINE LEARNING MODELS

Naïve Bayes assumes that each attribute variable is independent, and it considers all attributes contribute equally to the outcome. It was considered in this study as a baseline classifier for the dataset.

Naïve Bayes **(NB)**

SVM with a radial basis kernel was employed . The cost constraint **Support Vector** violation is set to 1, and the gamma parameter for the kernel is set to Machine 0.003 with 3398 support vectors. (SVM)

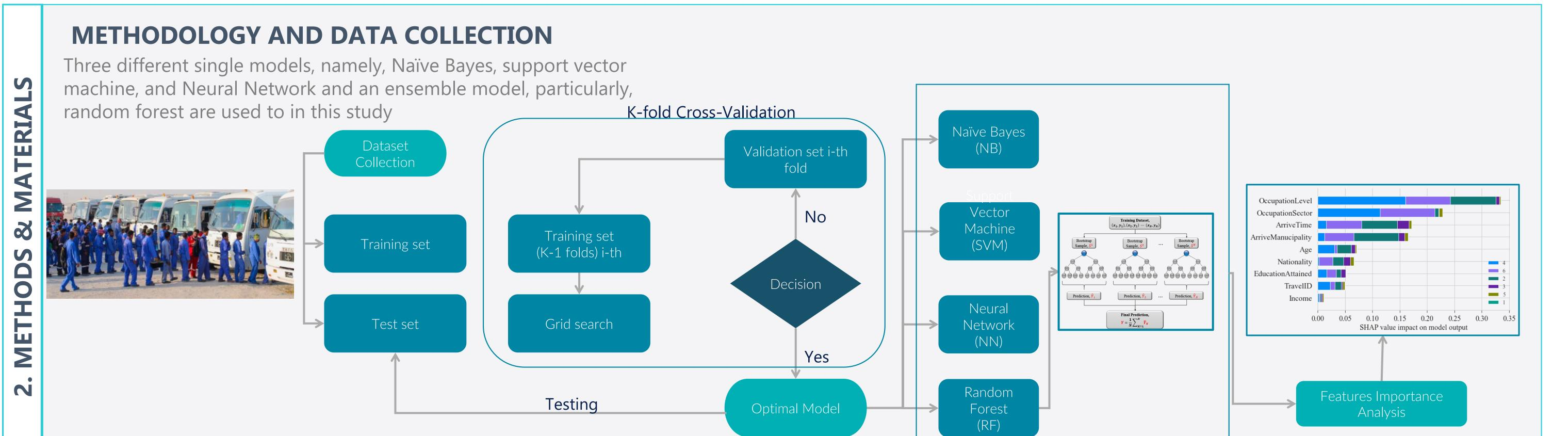
An NN model with a single hidden layer of 3 units is used. The **Neural Network** connection weights are trained by backpropagation with a weight (NN)

RESEARCH MOTIVATION

- The state of Qatar has a diverse population, the majority of the population is from the blue-collar segment (79.7% -89.1%)
- Population composition, weather, and lifestyle in Qatar promote its uniqueness, putting to the table the need for significance investigations of the blue collar segment mode choice for the better operationalizing of transit systems.
- decay constant of 0.1.

In the RF model (a) generate N bootstrap samples randomly from the training set , (b) grow N number of decision trees (c) determine the prediction from each tree, and (d) compute the final prediction as the mean of the prediction from T trees

Random Forest (**RF**)



DATA OVERVIEW

- The primary data used to ^ξ[∈] test the four ML models are obtained from the Ministry Transportation and of Communication's (MoTC)
- survey of blue-collar worker travel dairy, conducted in 2018,
- 1051 blue-collar were interviewed.

1	.0 T		11		i1	1	1	1	1	
	.5 -	Travel ID	-0.05	0.0	0.12	0.03	0.1	0.0	0.27	-0.04
0 10000 (295)			Arrive Time (sec)	-0.08	-0.01	0.05	0.01	-0.04	0.04	-0.0
<u>ਹ</u>	0 -			Arrive Manucipality	0.1	-0.16	0.03	0.08	-0.17	0.01
	9.0 - 2.5 -					0.07	0.11	0.16	0.18	0.02
Nationality	10 - 5 -					Nationality	0.08	-0.04	0.24	-0.05
ege 3	.0 - .5 -						Age	0.01	0.06	-0.01
Level	10 - 5 -								-0.13	0.05
C)	15 - 10 - 5 -								Occupation Sector	-0.08
Attained	10 - 5 -									Education Attained
		5 10 15	0 50000	2.5 5.0 7.5	2.5 5.0	0 10	2.5 5.0	10	0 01	2.5 5.0 7.5
		Travel ID	Arrive	Arrive Manucipality		Nationality	Age	Occupation Level	Occupation Sector	Education Attained

80%

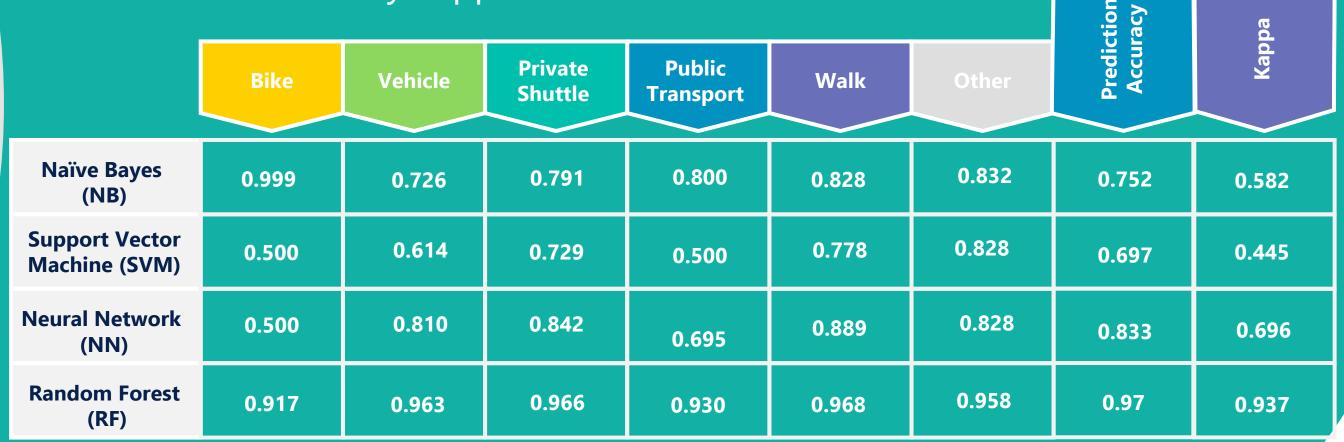
60%

40%

- 20%

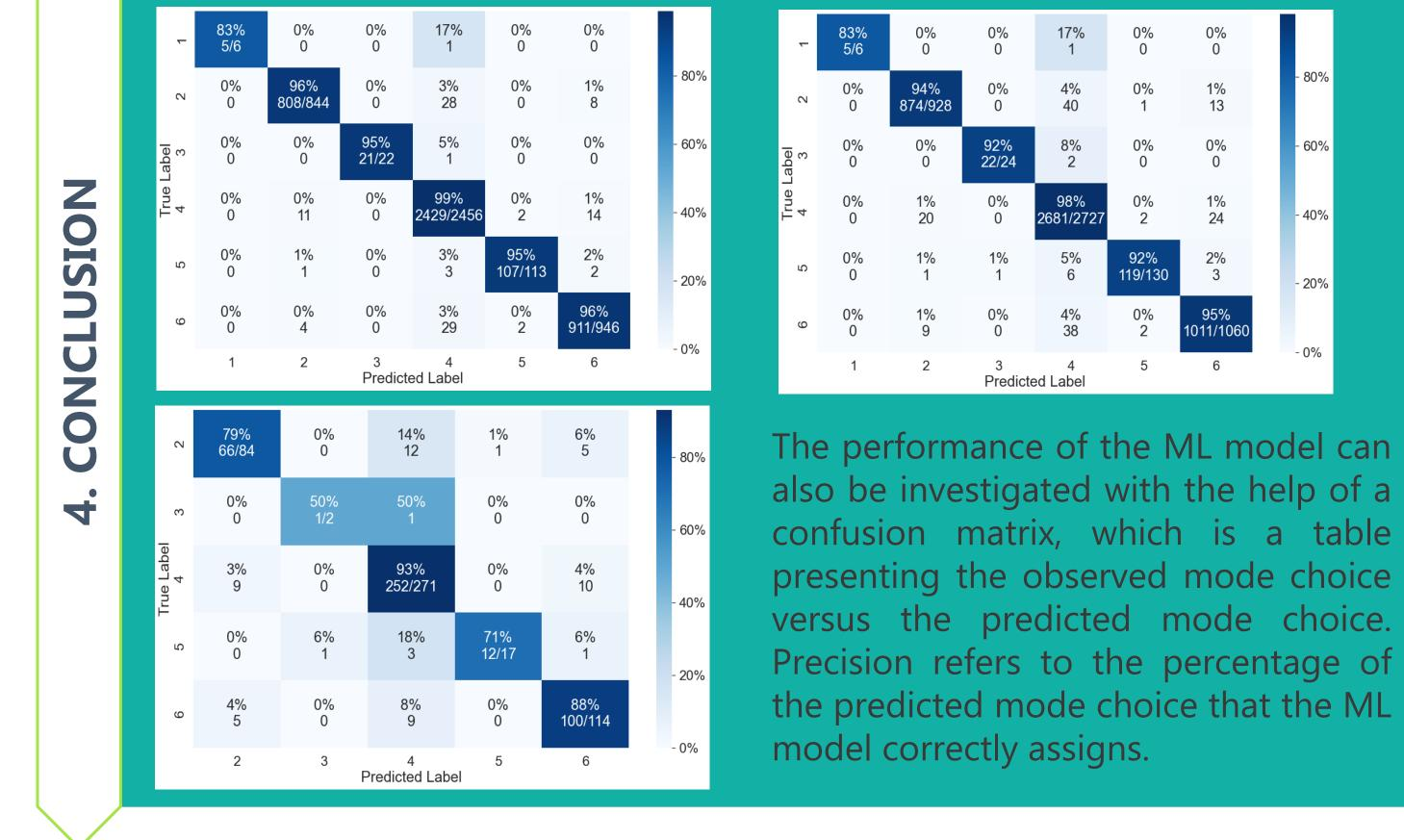
MODELS PERFORMANCE

- The accuracy of each model segregated by classes of travel mode choice The proposed RF model showed the highest predictive performance followed by NN, NB, and SVM models respectively.
- Moreover, a consistent rank of ML models is obtained based on its robust measure of reliability kappa.



CONCLUSION & RECOMMENDATIONS

• Mainly, this study aimed to model the mode choice for blue-collar workers'



NFUSION MATERIX

travel behavior considering several aspects related to their travel and sociodemographic characteristics, such as income, education, occupation, and nationality.

• For that purpose, the authors utilized the ML models to capture blue-collar mode choice based on the cross-validation to capture the models' capabilities of prediction.

Recommendation for Future Work

This study investigated the ML models for blue-collar workers' travel behavior from a predictive aspect, yet more work could be done in terms of

- behavioral insights of their travel behavior, thus more studies could be obtained to deliver a realistic mode choice modeling for blue-collar concerning their behavioral outputs.
- Furthermore, an investigation can be conducted to study the effect of balancing the data on the obtained results.